TSA6G1,TSA5G35,TSA4G1 and TSA12G5 USB mini Spectrum Analyzer Application Programming Interface (API)

Triarchy Technologies CORP.

67-15233 34th Avenue, Surrey, V3S 2T7 British Columbia, CANADA

Tel: +1 604 637 2167

Email: info@triarchytech.com

Dec 29, 2013

Version 1.1



Company Proprietary Information

This document and the specifications contained herein are the property of Triarchy Technologies Corp. and may not be reproduced or used in whole or in part as the basis for manufacture or sale of products without written permission.

Vincit Omnia Veritas

67-15233 34th Ave. Surrey, BC V3S 2T7 604-637-2167 info@triarchytech.com

Table of Contents

1	Introduction	-4
2	Commands	-4
3	Demo program	-10

1. Introduction

The purpose of this document is to specify the application program interface for TSA6G1,TSA5G35,TSA4G1 and TSA12G5.

The application programming Interface is a tool for software engineers to design custom program to control TSA6G/TSA5G35/TSA4G1/TSA12G5. The API is used to send commands to, and receive data from, TSA USB mini spectrum analyzer. The API will provide to you low level data interface. You can control the Dongle device by sending commands, and receiving the measured data from device, and then store and process the data in any format in your application.

API is unlike TSA PC program which is Graphical User interface (GUI) for TSA USB mini spectrum analyzer. TSA will process the receive the data and show it on the display windows with current view, Average view and Max view. But TSA (GUI) function is fixed, and difficult to integrate TSA (GUI) into customer application SW. API will be easy to integrated into custom program.

DISCLAIMER---Customer can use API into their own application with free of charge, but no warranty or support will be provided.

2. Commands

1: Get Hid Handle

This is **Setup command.** It will setup hid link for USB product, then get the Handle data. This Handle data will be used for the next command. You must sent this command first, it will initiate TSA USB spectrum analyzer system.

If the returned value is not zero, it means the handde is got.

```
Parameter: N/A

VC declare:

HANDLE __stdcall Get_Hid_Handle();

VB declare:

Declare Function Get_Hid_Handle Lib "TSA. dll" () As Int32

C# declare:

[DllImport("TSA. dll", CharSet = CharSet. Auto, CallingConvention = CallingConvention. StdCall)]

public extern static IntPtr Get Hid Handle();
```

2: Output_Serial_Number

This is **SN command**. It will read the product series number (SN) from calibration file.

If everything is ok, the return value is True(1) or False (0).

Parameter: N/A

VC declare:

```
BOOLEAN __stdcall Output_Serial_Number(CHAR* DIR_PATH, CHAR* SN);
```

VB declare:

Declare Function Output_Serial_Number Lib "TSA.dll" (ByRef bytDIR_PATH As Byte, ByRef bytSN As Byte) As Byte

C# declare:

```
[DllImport("TSA.dll", CharSet = CharSet.Auto, CallingConvention = CallingConvention.StdCall)]

public extern static Byte Output_Serial_Number(ref Byte dir_path, ref Byte sn);
```

3: Start_Dongle

This is **Start command**, it will launch the TSA USB mini spectrum analyzer to execute measurement task.

Parameter:

Handle data--- get from Setup command.

Center frequency—Range from 1 to 6150 for TSA6G1, 1 to 5350 for TSA5G35, 1 to 4150 for TSA4G1, 4900 ` to 13500 for TSA12G5, unit is MHz.

Frequency step-- Range from 2000 to 2000000, unit is Hz, Span = (Frequency step)* (Frequency points-1)

- if Frequency step=20000 (20KHz), and Frequency point is 501, Span will be 10MHz.
- if Frequency step=20000 (20KHz), and Frequency point is 101, Span will be 2MHz.
- if Frequency step=200000 (200KHz), and Frequency point is 501, Span will be 100MHz.
- if Frequency step=20000 (200KHz), and Frequency point is 501, Span will be 1000MHz.



67-15233 34th Ave. Surrey, BC V3S 2T7 604-637-2167 info@triarchytech.com

Vincit Omnia Veritas

		vencee	omita verteas	into @ triareny teen.com
Resolution bandwi	idth	50MH	z (1),	
		100M	Hz (2),	
		200KF	Iz (3),	
		500KF	1z (4)	
Frequency points-		Range	from 101 to 501	
Amplitude level	TSA4G	i1 and 1	SA5G35	
	-60dBı	m	(0)	
	-50dBı	m	(1)	
	-40dBı	m	(2)	
	-30dBı	m	(3)	
	-20dBı	m	(4)	
	-10dBı	m	(5)	
	0dBm		(6)	
TSA6G1				
	TSA6G1		1 (1MHz ~5350MHz)	
	-60dBı	m	(0)	
	-50dBı	m	(1)	
	-40dBı	m	(2)	
	-30dBı	m	(3)	
	-20dBı	m	(4)	
	-10dBı	m	(5)	
	0dBm		(6)	
	TSA6G	1 band	2 (5350MHz ~6150MHz)	
	-40dBı	m	(0)	



67-15233 34th Ave. Surrey, BC V3S 2T7 604-637-2167 info@triarchytech.com

Vincit Omnia Veritas

	-30dBm	(1)				
	-20dBm	(2)				
	-10dBm	(3)				
	0dBm	(4)				
TSA12	G5					
	TSA12G5 band	d 1 (490	00MHz ~11100ľ	MHz)		
	-40dBm	(0)				
	-30dBm	(1)				
	-20dBm	(2)				
	-10dBm	(3)				
	0dBm	(4)				
	TSA12G5 band 2 (11100MHz ~13500MHz)					
	-20dBm	(0)				
	-10dBm	(1)				
	0dBm	(2)				
	10dBm	(3)				
	20dBm	(4)				
Sweep time	SWP_TIME_1	_CW	(0)	// CW mode 1		
	SWP_TIME_1	_5_BM	(1)	// Burst Mode 1.5		
	SWP_TIME_2	_BM	(2)	// Burst Mode 2		
	SWP_TIME_4	_BM	(3)	// Burst Mode 4		
	SWP_TIME_8	_BM	(4)	// Burst Mode 8		
	SWP_TIME_1	6_BM	(5)	// Burst Mode 16		
	SWP_TIME_3	2_BM	(6)	// Burst Mode 32		



67-15233 34th Ave. Surrey, BC V3S 2T7 604-637-2167 info@triarchytech.com

Vincit Omnia Veritas

External attenuator-- ture(1): selected, false(0): not selected, add extra 30dB attenuation if it selected, and Amplitude level will move 30dB.

The return value:

#define	EVERYTHING_OK	(0)
#define	SEND_COMMAND_FAIL	(1)
#define	FILE_UNFOUND	(2)
#define	FILE_FORMAT_ERROR	(3)
#define	CONFIGURED_FREQ_ERROR	(4)
#define	CONFIGURED_STEP_ERROR	(5)
#define	CONFIGURED_RBW_ERROR	(6)
#define	CONFIGURED_SCANING_POINTS_ERROR	(7)
#define	CONFIGURED_AMP_ERROR	(8)
#define	CONFIGURED_SWEEP_TIME_ERROR	(9)
#define	CONFIGURED_EXT_ATT_ERROR	(10)
#define	CONFIGURED_FREQ_BEYOND_BAR	(11)
#define	CONFIGURED_FREQ_850_RULES_ERROR	(12)

VC declare:

Declare Function Start_Dongle Lib "TSA.dll" (IhDongle As Int32, C_FREQ As Double, FSTEP As UInt32, iRBW As Byte, POINTS As Byte, AMP As Byte, SWEEP_TIME As Byte, EXT_ATT As Byte, ByRef bytDIR_PATH As Byte) As Byte

VB declare:

Declare Function Start_Dongle Lib "TSA.dll" (IhDongle As Int32, C_FREQ As Double, FSTEP As UInt32, iRBW As Byte, POINTS As Byte, AMP As Byte, SWEEP_TIME As Byte, EXT_ATT As Byte, ByRef bytDIR_PATH As Byte) As Byte

C# declare:

[D11Import("TSA.d11", CharSet = CharSet. Auto, CallingConvention = CallingConvention. StdCall)]



67-15233 34th Ave. Surrey, BC V3S 2T7 604-637-2167 info@triarchytech.com

Vincit Omnia Veritas

public extern static Byte Start_Dongle(IntPtr hDongle, Double C_FREQ, UInt32 STEP, Byte iRBW, Byte
POINTS, Byte AMP, Byte SWEEP_TIME, Byte EXT_ATT, ref Byte dir_path);

4: Stop_Dongle

This is **Stop commad**, you can send it to stop measurement.

The return value:

#define EVERYTHING_OK (0)

#define SEND_COMMAND_FAIL (1)

Parameter:

Handle data--- get from Setup command.

VC declare:

BYTE __stdcall Stop_Dongle(HANDLE hDongle);

VB declare:

Declare Function Stop_Dongle Lib "TSA.dll" (hDongle As Int32) As Byte

public extern static Byte Stop_Dongle(IntPtr hDongle);

C# declare:

[DllImport("TSA.dll", CharSet = CharSet.Auto, CallingConvention = CallingConvention.StdCall)]

5: Receive_Data_From_Dongle

This is **Data command**; API gets measurement data from dongle, inputs the Handle, and get return ID to indicated status of Dongle.

Parameter:

Handle data--- get from Setup command.

Return ID—0 61 122 183The maximum is 488. If the points number is less than 501.

The maximum will be less than 488.

Data Length: The value is less than 61. Ex: the point number is 501. The last data length is 13.



67-15233 34th Ave. Surrey, BC V3S 2T7 604-637-2167 info@triarchytech.com

Vincit Omnia Veritas

Received Data— the receive dated will be in groups of 61. If frequency point is 501 points, the received data will have a total of 9 groups. First 8 group will have 61 data, and last group will have 13 data.

If everything is ok, the return value is True(1) or False (0).

VC declare:

BOOLEAN stdcall Receive Data From Dongle (HANDLE hDongle, INT &ID, DOUBLE* rev data, INT &Data Length);

VB declare:

Declare Function Receive_Data_From_Dongle Lib "TSA.dll" (hDongle As Int32, ByRef ID As Int32, ByRef rev data As Double, ByRef Data Length As Int32) As Byte

C# declare:

```
[DllImport("TSA.dll", CharSet = CharSet.Auto, CallingConvention = CallingConvention.StdCall)]
public extern static Byte Receive_Data_From_Dongle(IntPtr hDongle, ref Int32 ID, ref Double rev_data, ref Int32 Data_Length);
```

3. Demo program

In the API package, We provide TSA.DLL file for API. We also provide three demo program which will work on the VC, VB and C #. When you order the TSA series USB mini spectrum analyzer, we will have hardware dongle device and calibration file; This API is still need calibration file to work with.

You can see the follow file in the folder: TSA.dll is API file, amp_ofst,dat and freq_ofst.dat. They are the calibration of your device. TSA_DLL_TEST will be your application sofware, you can build it with VC, VB or C#.

Please note: TSA5G35 license file was lic.dat and freq_ofst.dat, please change to name of lic.dat to amp_ofst.dat. So that TSA5G35 calibration fill will be amp_ofst.dat and freq_ofst.dat.

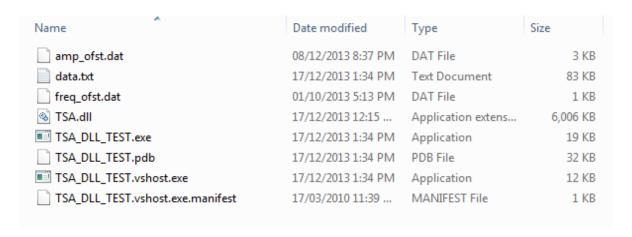
TSA.dll don't recognize the lic.dat, please change the lic.dat name to amp ofst.dat, when product is TSA5G35.

(*data.txt file is only in the C# programe)

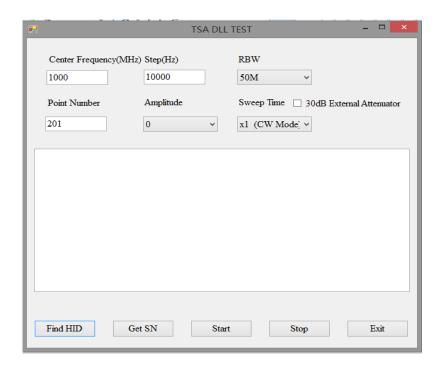


67-15233 34th Ave. Surrey, BC V3S 2T7 604-637-2167 info@triarchytech.com

Vincit Omnia Veritas



Click the TSA DLL TEST.exe to run the Demo program. It will show the follow window:

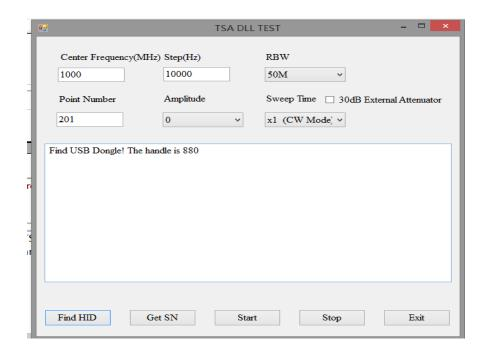


Please plug the TSA series Dongle into the PC, and click the Find HID to send setup command. The USB HID link will setup and handle data will show up:

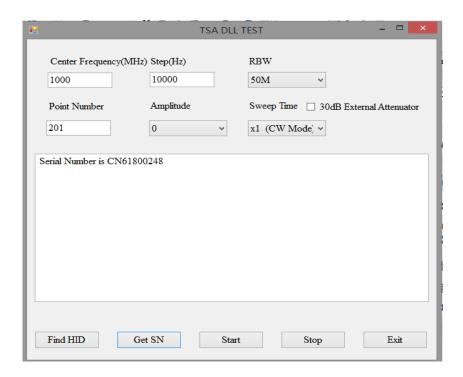


67-15233 34th Ave. Surrey, BC V3S 2T7 604-637-2167 info@triarchytech.com

Vincit Omnia Veritas



Click Get SN key, the SN command will send to Dongle and SN number will show on the window. please note, the calibation file must match with your dongle, otherwise, the program will not work.

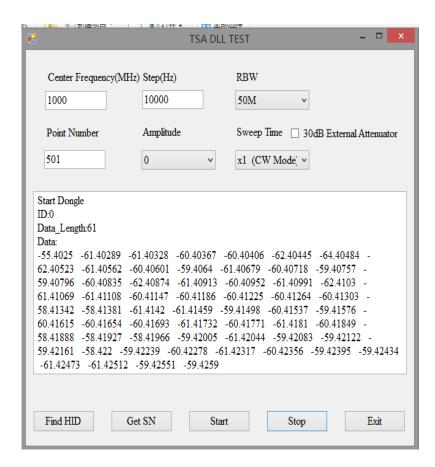




67-15233 34th Ave. Surrey, BC V3S 2T7 604-637-2167 info@triarchytech.com

Vincit Omnia Veritas

Connect TSA USB mini spectrum analyzer dongle with RF signal generator (1000MHz), then click the Start key to send Start command to Dongle. We will see a lot data shown on the received windows, wait a while, then click stop to send Stop command to the Dongle.

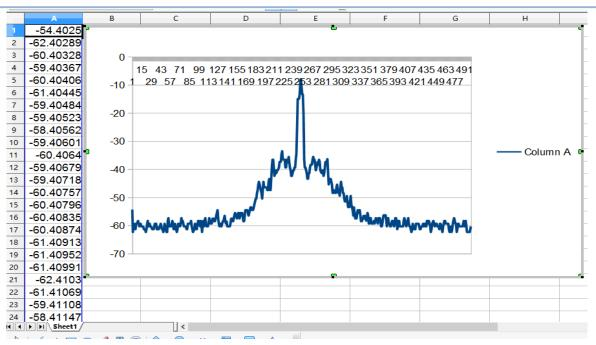


You can find data.txt file, change this log file name into data.csv, and open it by excel. Just keep one frame data, for this case the 501 point data, then show date with image. You can find signal waveform which will be exactly same as TSA program.



67-15233 34th Ave. Surrey, BC V3S 2T7 604-637-2167 info@triarchytech.com

Vincit Omnia Veritas



If you have Visual Studio VS10, or VS12, you can open the project of demo program. Just click TSA DLL TEST.sln file, you can opent the project, and click the F5 you can run the project.